Glenn Research Center

Space-base DTN using a Commercially Operational Low Earth Orbiting Satellite



Satellite Communication 101 (or maybe 1.01)

Glenn Research Center

Communications Technology Division

- The United Kingdom -Disaster Monitoring Constellation (UK-DMC) satellite is an imaging satellite
 - One of 5 (or 6 or 7 as constellation grows)
 - Commercial Money Making Operation
 - You can request an image (and pay)
- Polar Orbit approximately once every 100 minutes
- Satellite is in view of any one ground station for 8 to 14 minutes – hence disruption.
- Round Trip Time Delay is ~ 100 msec, thus delay is not the issue here (unlike for deep space).





UK-DMC Characteristic

Glenn Research Center

Communications Technology Division

- Onboard experimental Payload, Cisco router in Low Earth Orbit (CLEO)
 - Not Used for DTN Testing
- Three Solid State Data Recorders
 - 1 with a StrongARM Processor
 - 2 with Motorola MPC8260 PowerPC (We use one of these)
 - RTEMS operating system (POSIX API, BSD sockets)
 - Storage Capacity 1 GByte RAM
 - Operating System Image limit is 1 Mbyte
- Uplink is 9600 bits per second
- Downlink is 8.134 Mbps
- Datalink Frame Relay/HDLC
- Network Protocol IPv4 (could easily run IPv6)
- Transport Protocol (Saratoga version 0 over UDP)
 - Saratoga version 0 is existing SSTL transport
 - Saratoga version 1 is what is in the Internet Drafts
 - Enhances version 0 to make it more widely usable



Costs

Glenn Research Center

Communications Technology Division

Satellite Networks & Architectures Branch

- If DTN code upload DOES NOT disrupt SSTL normal operations
 - \$Y US per pass to SSTL
- If DTN code upload disrupts SSTL normal operations
 - Approximately 10 times \$Y US per 24 hours
- For general use, UK-DMC
 - Satellite cost is \$Y US per pass
- If one uses other ground stations such as Universal Space Networks (USN), cost is:
 - \$Y US per pass to SSTL
 - approximately \$700 per pass to USN

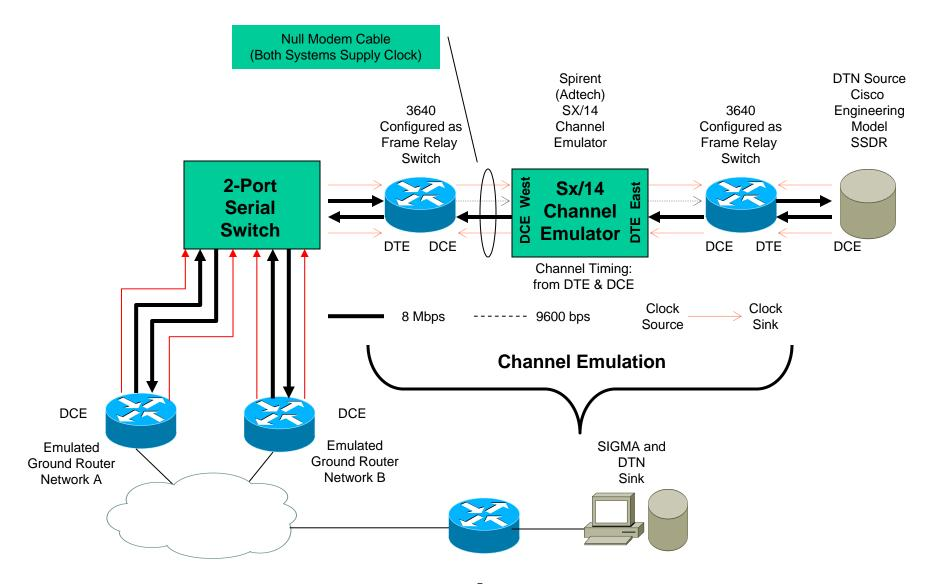
Thus, Ground-based Testing is extremely Important.



DTN Testbed

Glenn Research Center

Communications Technology Division





Number of Possible Tests per Pass

Glenn Research Center

Communications Technology Division

Desc	ription	Units					
Pas	ss time	min	8	9	10	11	12
Pas	ss time	seconds	480	540	600	660	720
Image Size (M	lbytes)	Mbytes	160	160	160	160	160
Fragment Size (M	lbytes)	Mbytes	80	80	80	80	80
Number of Frag	ments	GCI	2	2	2	2	2
Downlink Lin	e Rate	Mbps	8	8	8	8	8
Test1: Saratoga full file Transfer Test		seconds	160	160	160	160	160
Test 2: DTN full Bundle Tr	ansfer	seconds	160	160	160	160	160
Test 3: Saratoga Proactive Fragmentation Transfer		seconds	160	160	160	160	160
Number of Tests Com	pleted		3	3.375	3.75	4.125	4.5
Number of bundles that can be transfe	rred in test 3		2	2.75	3.5	4.25	5



DTN Test Plan

Glenn Research Center

Communications Technology Division

Satellite Networks & Architectures Branch

Goal

- Demonstrate DTN Bundle Transfer from UK-DMC to SSTL Ground Station
- Demonstrate that DTN code and general SSTL code can coexist without affecting normal SSTL Operations
 - Reduces costs from 10 times \$Y per 24 hours to \$Y per pass

Configuration

- UK-DMC acquired a150 Mbyte image over the Gulf of Khambhat, India at ~04:35 UTC on 25 January 2008.
- DTN bundling code default set to 80 Mbytes for proactive fragmentation

Tests

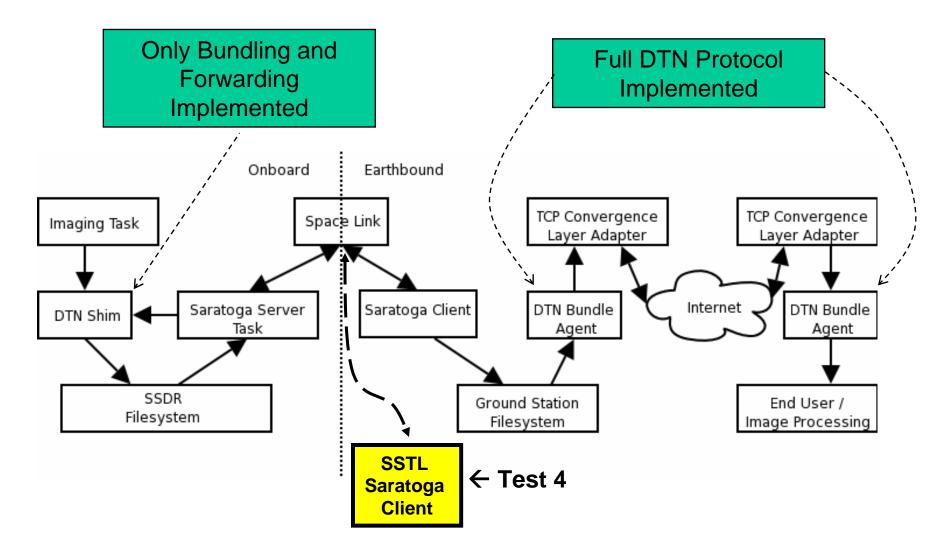
- 1. Basic file download using existing technique (GRC implementation of Saratoga version 0)
- 2. Same file downloaded but treated as single bundle (DTN)
- 3. Same file download but using DTN proactive fragmentation with 80 Mbytes preconfigured fragments.
- 4. SSTL used their Workstation and SSTL implementation of Saratoga version 0



UK-DMC Implementation

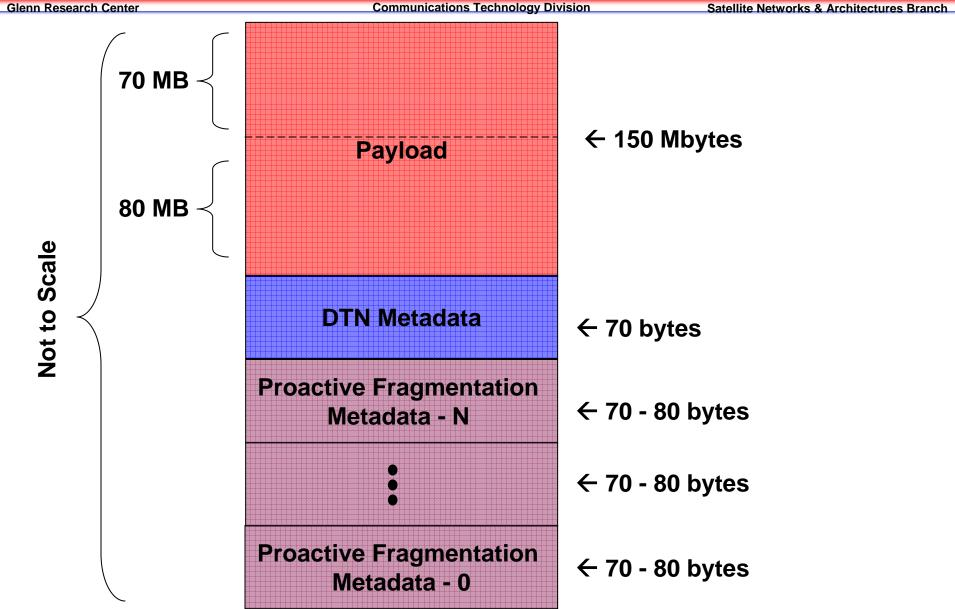
Glenn Research Center

Communications Technology Division





Bundles on UK-DMC



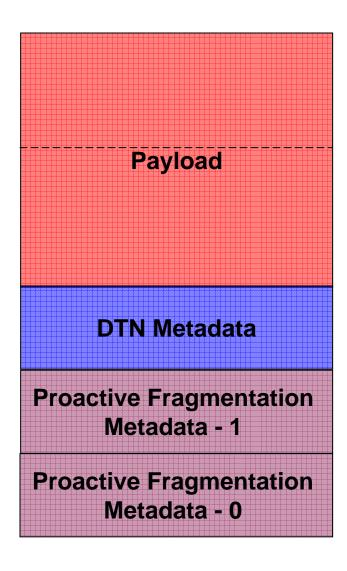


File Names

Glenn Research Center

Communications Technology Division

Satellite Networks & Architectures Branch



DU000c76pm

← DU000c76pm.dtn

← DU000c76pm.79999999-153700328.dtn

← DU000c76pm.0-79999999.dtn



DTN Test Results

Glenn Research Center

Communications Technology Division

- Test 1 Image file DU00076pm was received using GRC Saratoga version 0 implementation
- Test 2 DTN file and associated metadata for the full bundle was received by Bundling-SSTL and then forwarded as a full bundle to Bundinging-GRC1
- Test 3 Proactive Fragmentation:
 - The 1st proactive fragmented bundle from the UK-DMC and it was automatically transferred using DTN-2 between Bundling-SSTL to Bundling-GRC1.
 - The 2nd proactive fragmentation bundle was not retrieved
 - The directory and the syslog file showed creation of the 1st fragmentation metadata file, but not the second.
 - Analysis showed SSTL operating system limits file names to 32 characters.
- Test 4 SSTL downloaded 150 Mbyte image cleanly
- Post Test analysis
 - Reconstructed DTN bundle payload and image file (tests 1 and 2) did not match
 - Bug found in GRC Saratoga Implementation of "Holes to fill" (we did not request retransmissions properly)



Lessons Learned

Glenn Research Center

Communications Technology Division

- "Holes to fill" bug would have been caught with checksums (reliability check)
- Improve ground-based testing to hopefully avoid future problems
 - Error generation was not turned on as BER system was out of the loop for a while during testbed debugging – one of a kind system is temperamental sometimes
- Time Synchronization is critical
 - Test time synchronization of all DTN nodes prior to testing
 - DTN expiration timer is 3 days
 - Requires image to be taken within 3 days of download.
 - Perhaps current DTN requirement for time synchronization should be reconsidered.
 - Perhaps decrement time on hop-by-hop to avoid loops
 - Perhaps time synchronization optional?
 - Not all DTN nodes may be able to do time synchronization.



How does DTN fit into a Low Earth Orbit **Space Network?** "Operationally Responsive Space"

These slides have animation. As such, they are available as MS PowerPoint at:

http://roland.grc.nasa.gov/~ivancic/papers presentations/2008/IETF71 IRTF-DTN.ppt



Secure Autonomous Integrated Controller for Distributed Sensor Webs

Glenn Research Center

Communications Technology Division

